
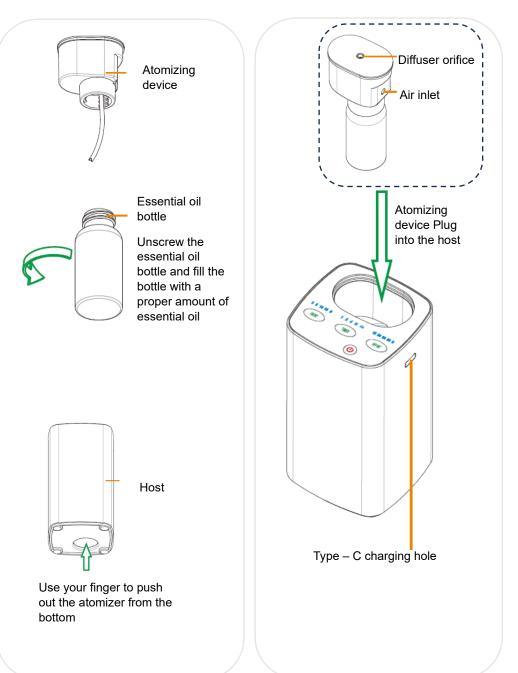
EN Manual Waterless diffuser TOWER



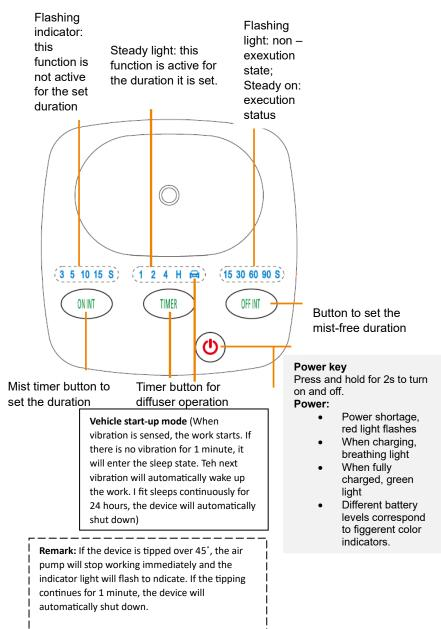


BEWIT Natural Medicine s.r.o. Michalská 2030, 710 00 Ostrava Tel.: (+420) 731 739 539 Email: info@bewit.cz www.BEWIT.love

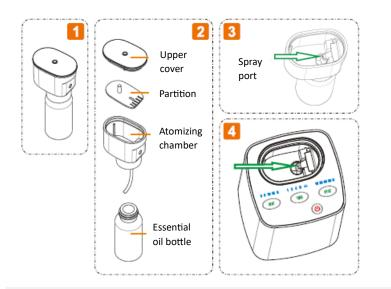
Installation Icon:



Panel Function:



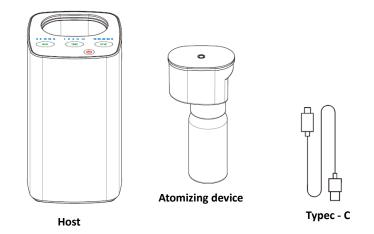
Care and Maintenance:



I fit is not used for a long time or the amount of mist has weakened, please follow the steps below:

- 1. Take out the atomization device from the mail unit (fig. 1) and disassemble the atomizing device (fig. 2)
- 2. Clean the essential oil bottle, atomization chambre, partition, and upper cover (the upper cover has stickers and cannot be soaked in water for cleaning).
- 3. Fill the essential oil bottle with a small amount of warm water or alcohol, and the install the essential oil bottle under the atomization chambre, Fig. 3
- 4. Insert fig.3 into the host (fig.4), start the device, and when the air pump is working (you can click "ON INT" continuosly), you can see the water column spraying out from the spray port at the arrow.
- 5. If the sprayed water column is very small, it may be that the oil suction channel is blocked by impurities or the viscous essential oil has dried up and blocked it. Please press the spray port at the arrow with your finger for about 2s when the water column sprays out, release if for about 2s, cycle 5-10 times, and replace with warm water or alcohol. Repeat this step until the sprayed port in fig. 3 to spray ourt foreign objects. It is strictly forbidden to use sharp objects to remove the holes.
- 6. Push out the atomizing device from the bottom of the main unit. After drying inside and outside, install it back to the partition and upper cover.

Components:



Safety Rules:

- 1. After the product is installed with essential oil, it cannot be turned over to avoid leakage of essential oil.
- 2. Do not disassemble or modify this product for any reason to avoid product damage.
- 3. Please use it in an environment of 10 $^{\circ}$ C 50 $^{\circ}$ C
- 4. If you do not use this product for a long time, please také out the essential oil bottle and keep it in a safe place.
- 5. Do not place the product where children and pets can reach.